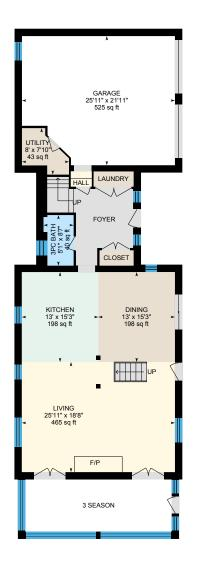
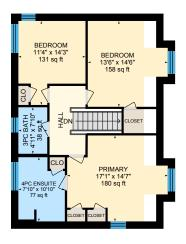
Main Building: Total Exterior Area Above Grade 2917.26 sq ft









**1st Floor** Exterior Area 1393.76 sq ft

0 7 14 ft



**2nd Floor North** Exterior Area 914.32 sq ft 2nd Floor south Exterior Area 609.19 sq ft



PREPARED: May 2021



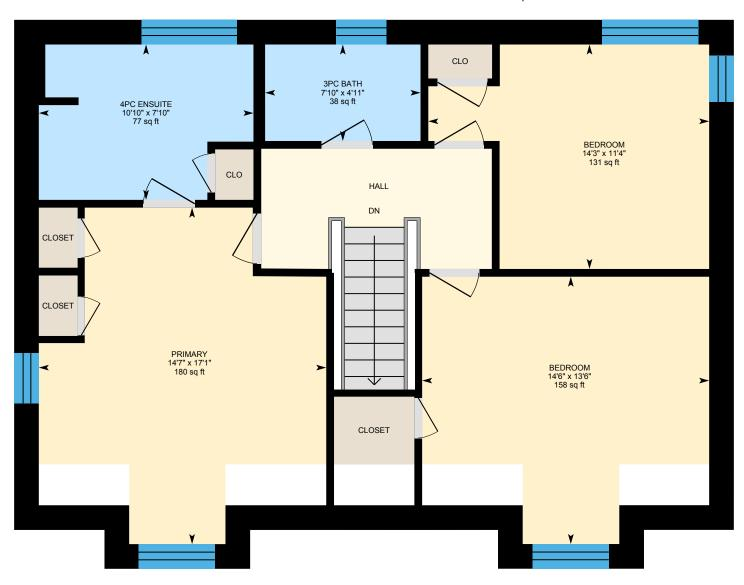
**1st Floor** Total Exterior Area 1393.76 sq ft
Total Interior Area 1171.77 sq ft







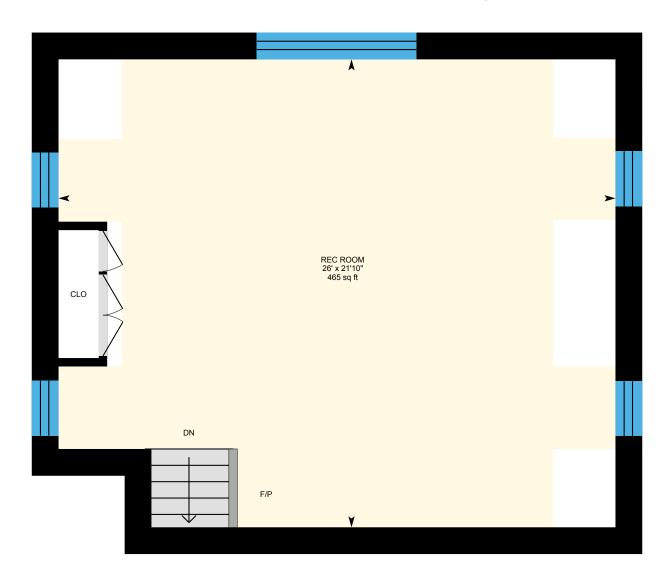
**2nd Floor North** Total Exterior Area 914.32 sq ft
Total Interior Area 755.05 sq ft

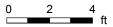






2nd Floor south Total Exterior Area 609.19 sq ft Total Interior Area 483.39 sq ft









### **Property Details**

#### **Room Measurements**

Only major rooms are listed. Some listed rooms may be excluded from total interior floor area (e.g. garage). Room dimensions are largest length and width; parts of room may be smaller. Room area is not always equal to product of length and width.

#### Main Building

#### 1ST FLOOR

3pc Bath: 5'1" x 8'7" | 40 sq ft
Dining: 13' x 15'3" | 198 sq ft
Garage: 25'11" x 21'11" | 525 sq ft
Kitchen: 13' x 15'3" | 198 sq ft
Living: 25'11" x 18'8" | 465 sq ft
Utility: 8' x 7'10" | 43 sq ft

#### 2ND FLOOR NORTH

3pc Bath: 4'11" x 7'10" | 38 sq ft 4pc Ensuite: 7'10" x 10'10" | 77 sq ft Bedroom: 11'4" x 14'3" | 131 sq ft Bedroom: 13'6" x 14'6" | 158 sq ft Primary: 17'1" x 14'7" | 180 sq ft

#### 2ND FLOOR SOUTH

Rec Room: 26' x 21'10" | 465 sq ft

#### Floor Area Information

Floor areas include footprint area of interior walls. All displayed floor areas are rounded to two decimal places. Total area is computed before rounding and may not equal to sum of displayed floor areas.

### Main Building

#### 1ST FLOOR

Interior Area: 1171.77 sq ft
Excluded Area: 525.44 sq ft
Perimeter Wall Length: 178 ft
Perimeter Wall Thickness: 15.0 in
Exterior Area: 1393.76 sq ft

#### 2ND FLOOR NORTH

Interior Area: 755.05 sq ft
Perimeter Wall Length: 127 ft
Perimeter Wall Thickness: 15.0 in
Exterior Area: 914.32 sq ft

#### 2ND FLOOR SOUTH

Interior Area: 483.39 sq ft Excluded Area: 11.19 sq ft Perimeter Wall Length: 101 ft Perimeter Wall Thickness: 15.0 in Exterior Area: 609.19 sq ft

#### **Total Above Grade Floor Area**

Main Building Interior: 2410.22 sq ft
Main Building Excluded: 536.63 sq ft

Main Building Exterior: 2917.26 sq ft



### **iGUIDE** Method of Measurement

#### **Definitions**

Interior Area is a per floor calculation, made by measuring to the inside surface of the exterior walls.

**Excluded Area** is a sum of interior areas of all rooms (measured to the inside surface of room walls) that are excluded from the Interior Area for a floor. Prescribed area exclusions can vary from region to region. Examples of exclusions are spaces open to below, garages, cold cellars, crawl and reduced height spaces, non-enclosed open spaces, such as decks and balconies.

The footprint of all interior walls and staircases is typically included in the reported Interior Area for a floor. The iGUIDE PDF floor plans use color to highlight all included areas. All excluded areas are shown white.

Exterior Area is a per floor calculation, made by measuring to the outside surface of the exterior walls, see below for calculation details.

**Grade** is the ground level at the perimeter of the exterior finished surface of a house. A floor is considered to be above grade if its floor level is everywhere above grade.

Total Interior Area is the sum of all Interior Areas.

**Total Excluded Area** is the sum of all Excluded Areas.

Total Exterior Area is the sum of all Exterior Areas.

**Unfinished Area** is the sum of interior areas of all unfinished rooms (measured to the inside surface of room walls).

Finished Area is Exterior Area minus Unfinished Area. Finished Area includes the footprint of interior and exterior walls.

#### **iGUIDE** Exterior Area Calculation

### Exterior Area = [Perimeter Wall Thickness] x [Perimeter Wall Length] + [Interior Area]

#### Notes

- A. **Perimeter Wall Thickness** is an independent measurement taken from the property, typically, at the main entrance. Considerations are not made for varying wall thickness around the perimeter.
- B. **Perimeter Wall Length** is the sum of lengths of all exterior wall segments on a particular floor. When used to calculate Total Exterior Area Above Grade based on Total Interior Area Above Grade, it is the sum of perimeter wall lengths of all floors above grade.

#### **Disclaimer**

All dimensions and floor areas must be considered approximate and are subject to independent verification.

